



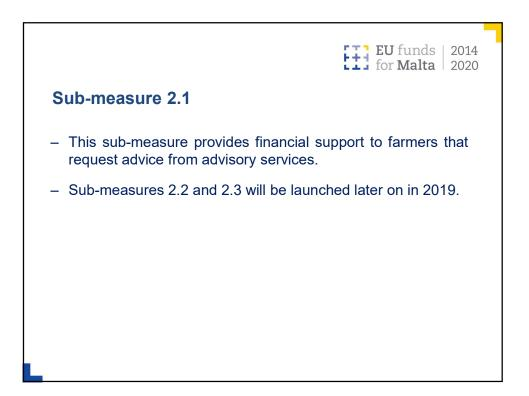
1


Sub-measures Launched			
Sub-measure	Launch Date	Budget allocation (Public, €)	
1.1 - Support for Vocational Training and Skills Acquisition Actions	December 2018	3,600,000	
2.1 – Support to help Benefiting from the Use of Advisory Services	May 2019	1,900,000	
3.1 – Support for new participation in Quality Schemes	June 2017	4,140,000	
4.1 – Support for Investments in Agricultural Holdings	January 2017	18,989,920	
4.2 - Support for Investments in processing/marketing and/or development of agricultural products	November 2018	4,700,000	
4.3 – Support for Investments in infrastructure related to development, modernisation or adaptation of agriculture and forestry	February 2017	29,373,509	

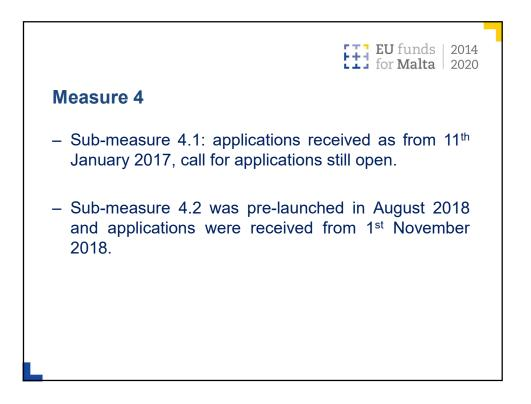
Sub-measures Launched	EEE	EU funds 2014 for Malta 2020
Sub-measure	Launch Date	Budget allocation (Public, €)
4.4 – Support for non-productive investments	December 2016	22,440,000
6.1 – Business start up aid for young farmers	April 2017	4,300,000
10.1 – Payment for Agri-Environment-Climate Commitments	March 2016	6,000,000
10.2 – Support for conservation and sustainable use of genetic resources in Agriculture	May 2019	1,000,000
11.1 – Payment to Convert to Organic Farming Practices and Methods	April 2018	170,000
11.2 – Payment to maintain organic farming practices and methods	April 2018	30,000
13.3 – Compensation payment to other areas affected by specific constraints	February 2015	12,000,000
19 – LEADER	February 2016	6,500,000
20 - Technical Assistance	January 2016	5,190,768

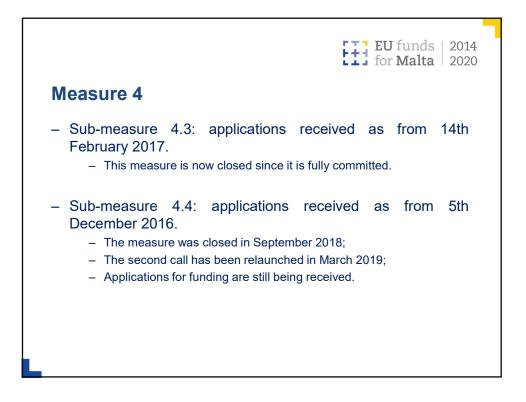
Sub-measure	Budget allocation (Public, €)	
6.4 – Support for Investments in creation and development of non- agricultural activities	3,850,000	
16.2 – Support for pilot projects, and for the development of new products, practices, processes and technologies	3,000,000	
16.4 – Support for horizontal and vertical co-operation among supply chain actors	375,000	
16.6 – Support for cooperation among supply chain actors for sustainable provision of biomass	350,000	





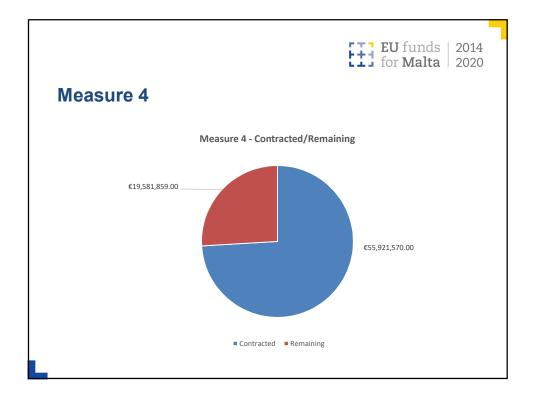


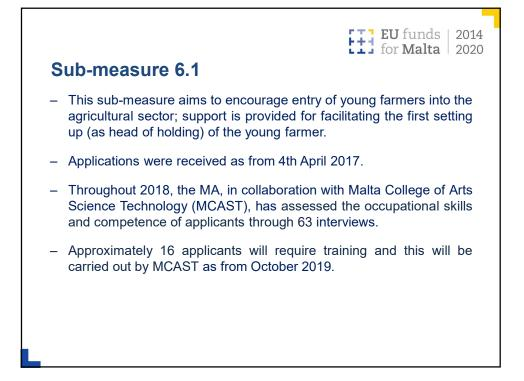




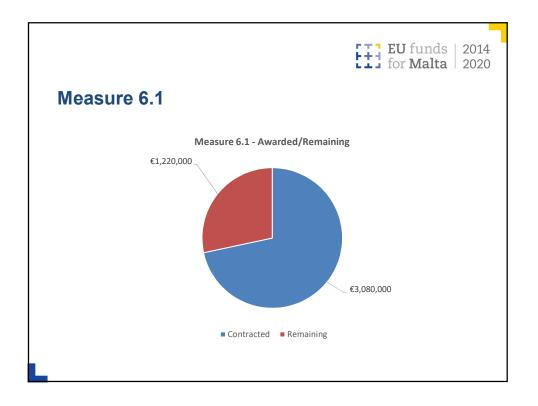
Measure	4			U funds 201 or Malta 202
30/04/19 Sub-measure	No. of Applications received	Funds Requested Public (€)	No. of Applications awarded	Funds Awarded Public (€)
4.1	156	12,880,754	83	7,411,032
4.2	19	6,354,614	0	0
4.3	31	35,166,558	30	34,570,689
4.4	196	19,689,778	106	13,939,849
Total	402	74,091,704	219	55,921,570

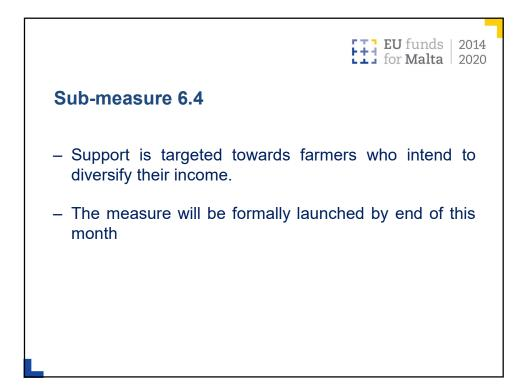
Selection	Process		EU funds 2014 for Malta 2020
Sub-measure	No. of Applications Awarded	No. of Applications Rejected	No. of Applications under Evaluation
4.1	83	34	1
4.3	30	1	0
4.4	106	53	2
Total	219	88	3

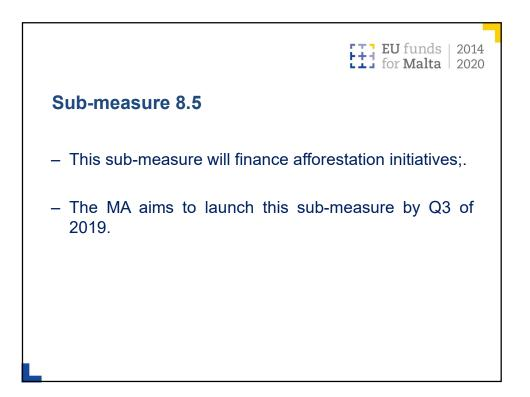


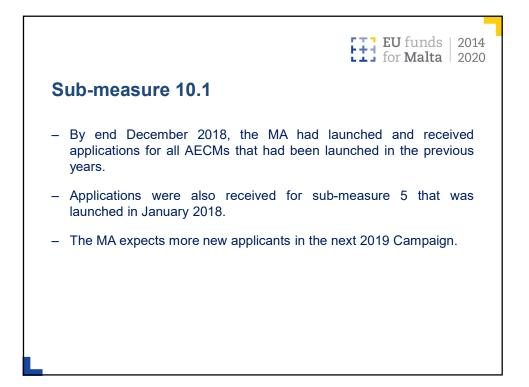


Sub-mea	sure 6.1			
30/04/19 Sub-measure	No. of Applicants	Funds Requested (Public, €)	No. of Applicants awarded	Funds Awarded Public (€)
6.1	115	8,050,000	44	3,080,000
of young farmers, to 115. * 44 applicants we	were received, how therefore, the numb re awarded, howeve cations awarded add	per of young farmer er, some of these ap	s actually requestin	g funding adds up

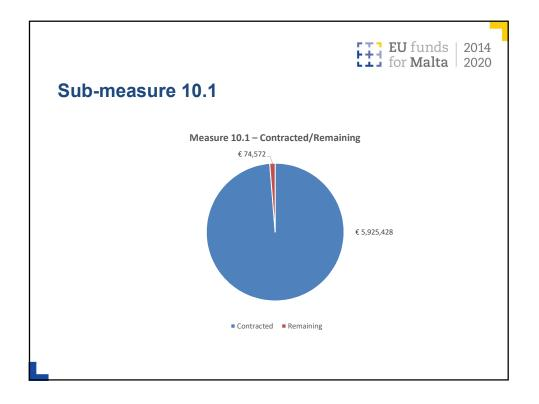


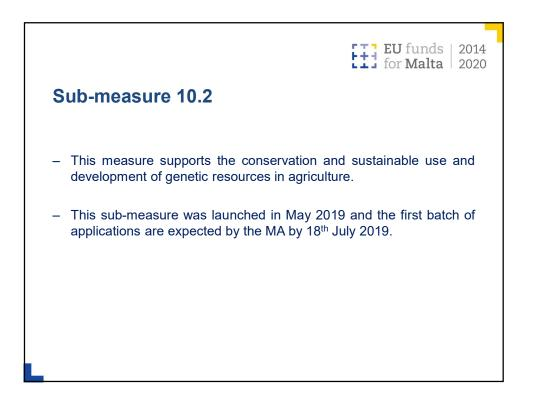




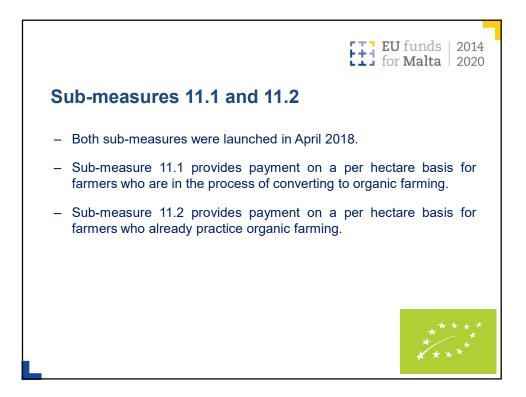


				EU funds for Malta
b-n	neasure	9 10.1		
	AECM	No. of Applicants	Public (€) Annual	Area Claimed (Ha)
	1	615	334,872	340.00
	2	16	5,825.	8.30
	3	13	38,679	61.42
	4	19	69,401	46.40
	5	126	405,202	213.00
	6	264	89,411	127.40
	Total	1,053	943,402	796.52





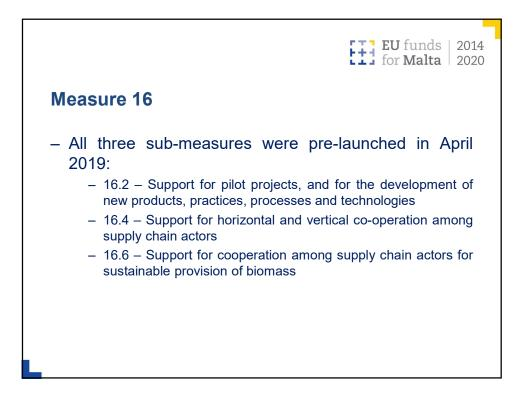
12

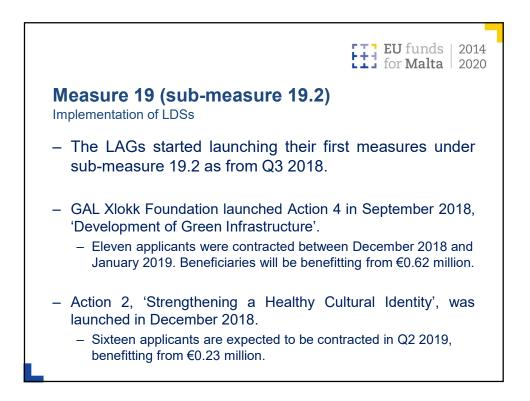


			EEE funds for Malta	5 2014 2020
Sub-r	neasures 1 [°]	1.1 and 11.2		
	Sub-measure	No. of Applicants	Area Claimed (Ha)	
	11.1	4	3.41	
	11.2	2	2.91	
	Total	6	6.32	

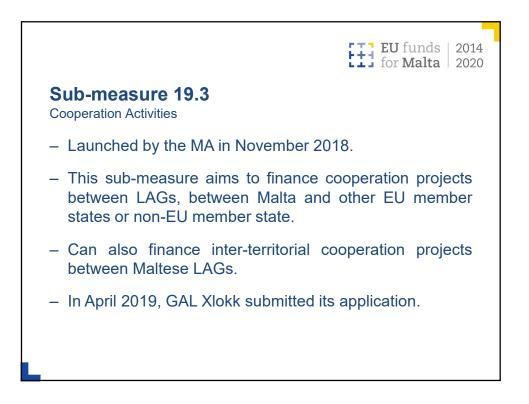
Sub-	measure	13.3		EU fund for Mal	
– This	sub-measur	e was launched	in 2015.		
payr this	nent per hec land remains	his measure offe stare of agricultu s under agricultu n be considered	ral land in ord ral manageme	er to help ens ent.	
	Sub-measure	No. of Applicants	Public Annual (€)	Area Claimed (Ha)	
	13.3	6,114	2,022,750	8,091	

/04/19		-based Measu		
	Sub-measure	Area claimed (ha)	Disbursement (Public, €)	
	10.1	796.52	2,171,406	
	11	6.32	2,357.72	
	13.3	8,091	6,574,502	
		Total	8,748,266	







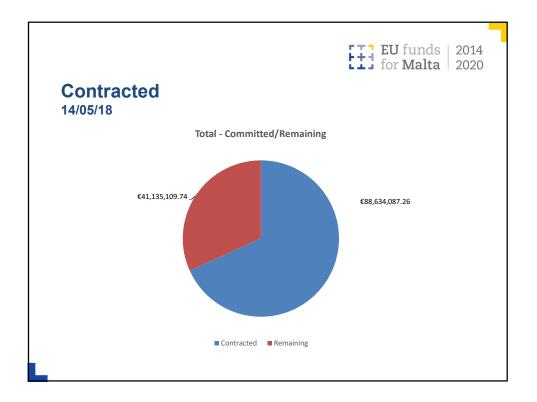


Sub-measure	No. of Applications	Grant Amounts (€)
19.1	3 ¹	593,750
19.2	3 ¹	4,425,000
19.3	3 ¹	300,000
19.4	3 ¹	1,181,250
	Total	6,500,000

Sub-measure Disbursement (Public, €)	
19.1 345,014	
19.2 111,239	
19.4 280,275	
Total 736,529	

							Ħ		fun Mal		2014 2020
Sc	hedule	of C	alls								
Appli	cations are	being r	eceived	l throug	h an ' C	pen Bl	ock Ca	ıll pro	cedu	re'	
Measure	Measure Budget (Public Expenditure)	Block 1	Block 2	Block 3	Block 4	Block 5	Block 6	Block 7	Block 8	Block 9	Block 10
1.1	€1.0 Million	11.01.19									
2.1	€1.9 Million	18.07.19									
3.1	€1.0 Million	28.07.17	30.10.17	11.12.17	23.04.18	25.09.18	12.02.19	04.06.19			
4.1	€25 Million	30.03.17	01.06.17	31.07.17	30.10.17	29.01.18	23.04.18	25.09.18	12.02.19	04.06.19	2
4.2	€4.7 Million	28.02.19	02.07.19								
4.3	€10 Million	13.04.17	14.06.17	26.07.17	Closed						
4.4	€22.5 Million	28.02.17	27.04.17	03.07.17	05.10.17	11.01.18	09.04.18	11.09.18	30.04.19	02.07.19	
6.1	€4.3 Million	05.06.17	31.08.17	30.10.17	15.01.18	28.05.18	04.09.19	11.12.18	26.03.19	Closed	
	€1.0 Million	18.07.19									

Contracted – 30/04/19	Summary	in the second	EU funds 2014 for Malta 2020
	Sub-measure	Public (€)	
	4.1	7,411,032	
	4.3	34,570,689	
	4.4	13,939,849	
	6.1	3,080,000	
	10.1 (+AEMs)	5,925,428	
	11.1	8,242	
	11.2	8,079	
	13.3 (+LFA)	12,000,000	
	19	6,500,000	
	20	5,190,768	
	Total	88,634,087	





erformance Framework			EU funds 20: for Malta 20:		
PA	Indicator	RDP 2018 Milestone	Indicative Progress till 31/12/18	Indicative Percentage progress	
2	Public expenditure (€)	8,314,585	9,400,000	113.05%	
2	Number of holdings supported	38	40	105.26%	
2	Surface area upgraded farm access roads (sqm)	60,000	60,000	100.00%	
3	Public expenditure (€)	1,835,707	0	0.00%	
3	Number of holdings supported (M4.2)	5	0	0.00%	
4	Public expenditure (€)	10,047,328	13,365,000	133.02%	
4	Area under specific constraints (ha)	4,656.05	8,117.46	174.34%	
4	Number of operations supported by M04	38	45	118.42%	
5	Public expenditure (€)	5,058,728	5,515,000	109.02%	
5	Agricultural and forest land (ha)	147	519	353.06%	
6	Total Public Expenditure (€)	1,829,000	736,000	40.20%	
6	Population covered by LAG	268,733	268,733	100.00%	



Indicator Plan	EU for	funds 201 Malta 202
Target Indicator Name	Target Value 2023	Indicative Progress 30/04/19
T1: percentage of expenditure under Articles 14, 15 and 35 of Regulation (EU) No 1305/2013 in relation to the total expenditure for the RDP (focus area 1A)	8.19	0.00
T2: Total number of cooperation operations supported under the cooperation measure (Article 35 of Regulation (EU) No 1305/2013) (groups, networks/clusters, pilot projects) (focus area 1B)	4.00	0.00
T3: Total number of participants trained under Article 14 of Regulation (EU) No 1305/2013 (focus area 1C)	7,200	0.00
T4: percentage of agricultural holdings with RDP support for investments in restructuring or modernisation (focus area 2A)	0.93	0.66
T5: percentage of agricultural holdings with RDP supported business development plan/investments for young farmers (focus area 2B)	0.48	0.29
T6: percentage of agricultural holdings receiving support for participating in quality schemes, local markets and short supply circuits, and producer groups/organisations (focus area 3A)	1.56	0.00
T9: percentage of agricultural land under management contracts supporting biodiversity and/or landscapes (focus area 4A)	6.37	6.96

	the sales of the sale of the s	funds 2014 Malta 2020
Target Indicator Name	Target Value 2023	Indicative Progress 30/04/19
T10: percentage of agricultural land under management contracts to improve water management (focus area 4B)	2.98	3.37
T12: percentage of agricultural land under management contracts to improve soil management and/or prevent soil erosion (focus area 4C)	2.98	5.14
T14: percentage of irrigated land switching to more efficient irrigation system (focus area 5A)	5.44	23.00
T15: Total investment for energy efficiency (\in) (focus area 5B)	8,185,597.00	Data currently being collected
T16: Total investment in renewable energy production (€) (focus area 5C)	3,038,387.00	Data currently being collected
T17: percentage of LU concerned by investments in live-stock management in view of reducing GHG and/or ammonia emissions (focus area 5D)	16.09	Data currently being collected
T19: percentage of agricultural and forest land under management contracts contributing to carbon sequestration and conservation (focus area 5E)	5.31	2.33
T20: Jobs created in supported projects (focus area 6A)	35.00	Data currently being collected

Target Indicator Name Target Value 2023 T21: percentage of rural population covered by local development strategies (focus 99.97	Indicative
99.97	Progress 30/04/19
area 6B)	99.97
T23: Jobs created in supported projects (Leader) (focus area 6B) 10.00	5.00
T6B Nr of operations supported under M4.2 contributing to FA3A (M4.2) 25	0.00
T24B Percentage of total public expenditure (M1.1 to M1.3) allocated for ICT 20 actions/interventions	0.00



