

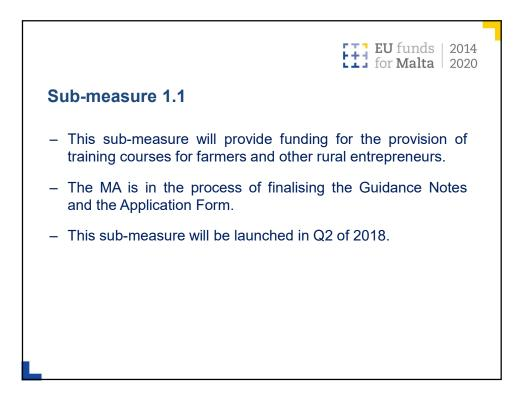


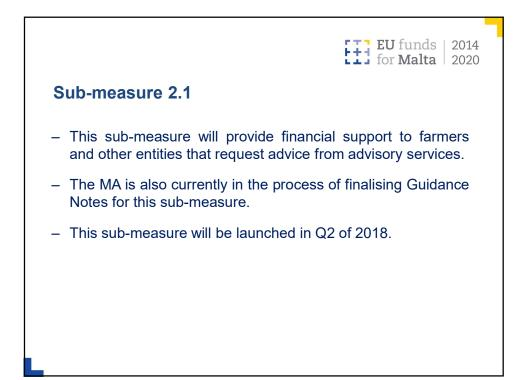
1



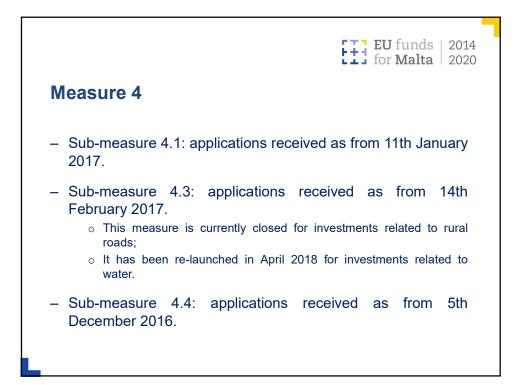
Sub-measures Launched					
Sub-measure	Launch Date	Budget allocation (Public, €)			
3.1 – Support for new participation in Quality Schemes	June 2017	4,140,000			
4.1 – Support for Investments in Agricultural Holdings	January 2017	18,989,920			
4.3 – Support for Investments in infrastructure related to development, modernisation or adaptation of agriculture and forestry	February 2017	15,000,000			
4.4 – Support for non-productive investments	December 2016	12,000,000			
6.1 – Business start up aid for young farmers	April 2017	4,300,000			
10.1 – Payment for Agri-Environment- Climate Commitments	March 2016	6,000,000			

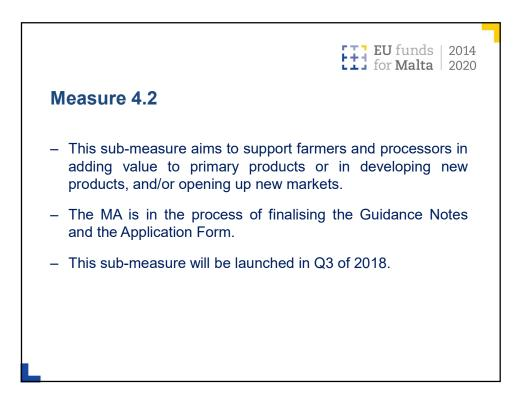
Sub-measure	Launch Date	Budget allocation (Public, €)
11.1 – Payment to Convert to Organic Farming Practices and Methods	April 2018	170,000
11.2 – Payment to maintain organic farming practices and methods	April 2018	30,000
13.3 – Compensation payment to other areas affected by specific constraints	February 2015	12,000,000
19 – LEADER	February 2016	6,500,000
20 – Technical Assistance	January 2016	5,190,768



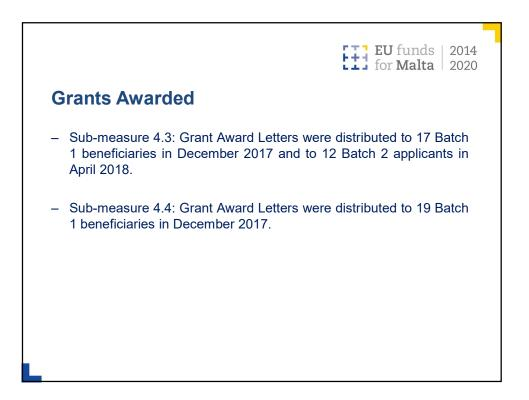




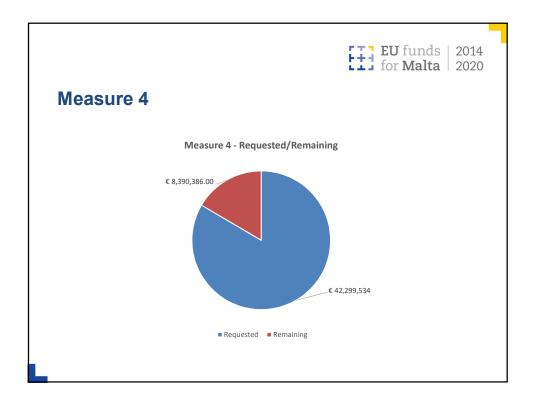


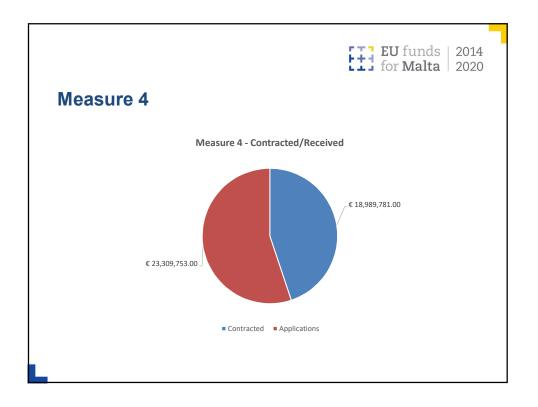


<b>Measure 4</b> 30/04/18		EU funds   2014 for Malta   2020
Sub-measure	No. of Applications received	Funds Requested Public (€)
4.1	109	9,046,917
4.3	30	18,666,558
4.4	121	14,586,059
Total	260	42,299,534

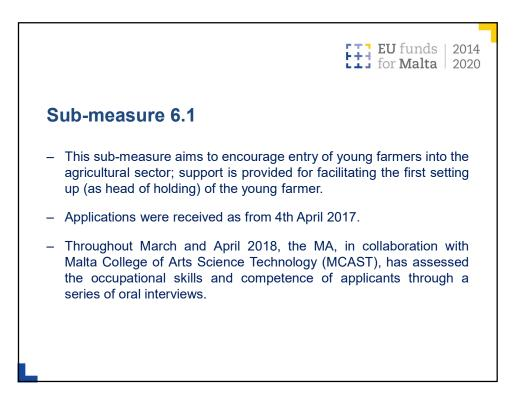


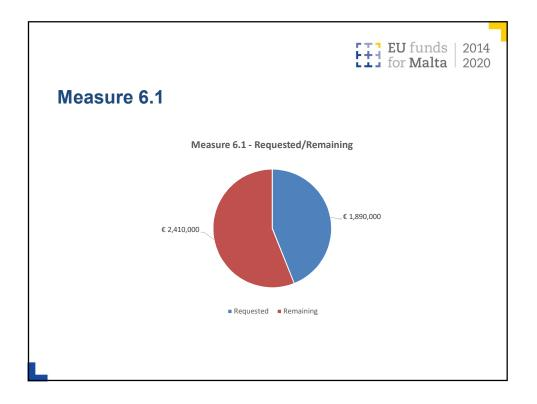
6

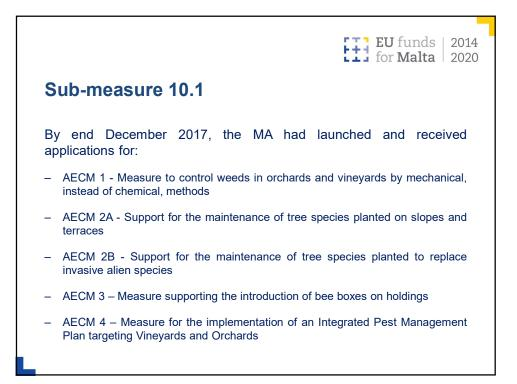


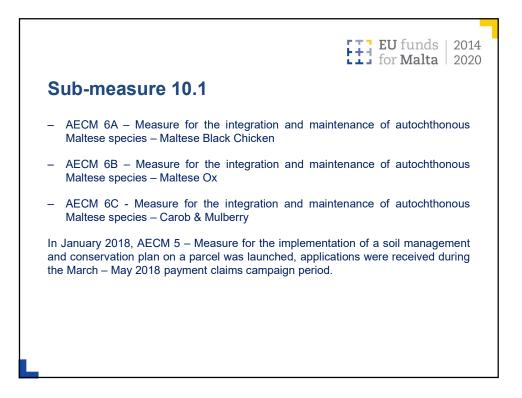


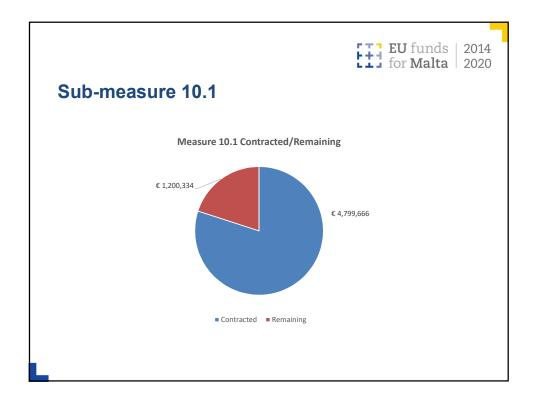


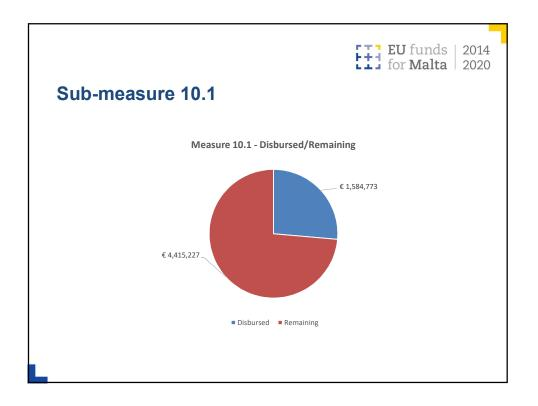


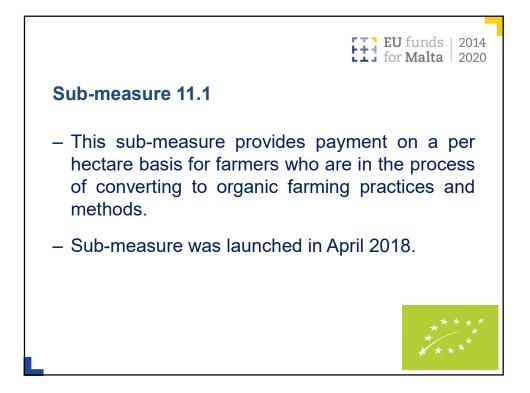


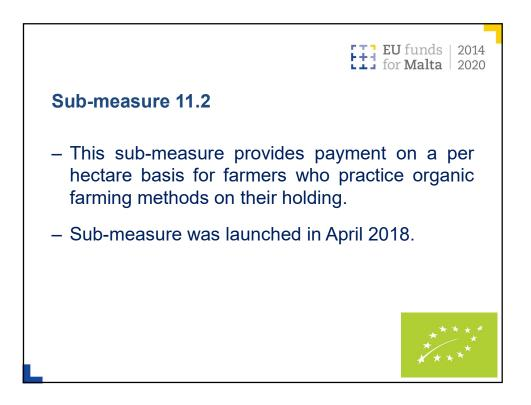


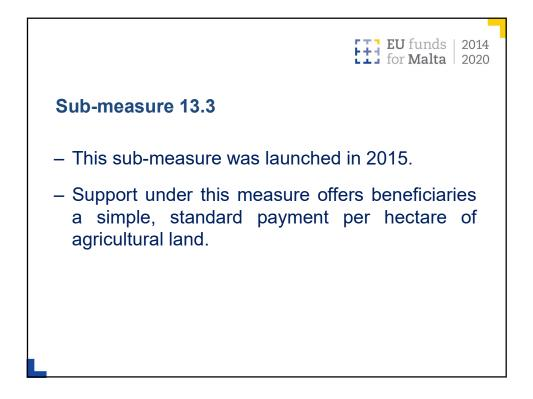


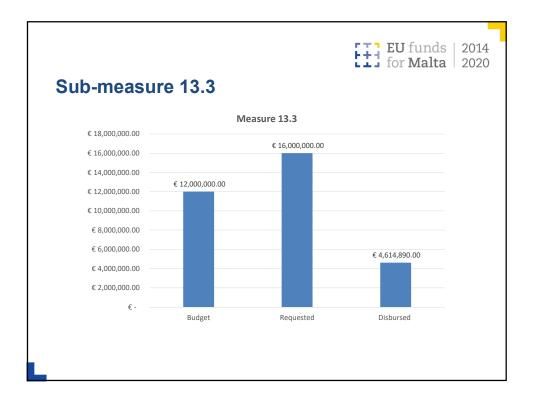






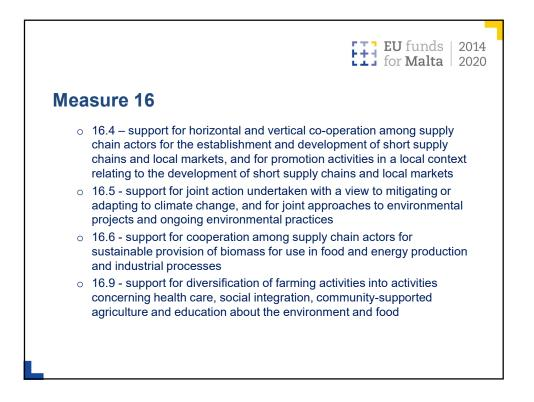





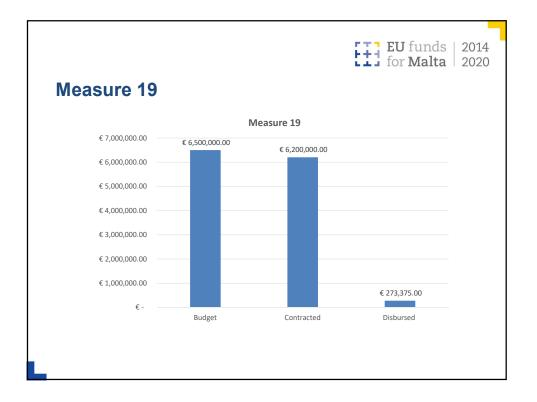


<b>5umn</b> 0/04/18	nary – Land-	based Meas	ures	
	Sub-measure	Area claimed (ha)	Disbursement (Public, €)	
	11.1	3.41	0	
	11.2	0.6	0	
	10.1	1,099	1,584,773	
	13.3	8,341	4,614,890	
	Total	9,444	6,199,663	





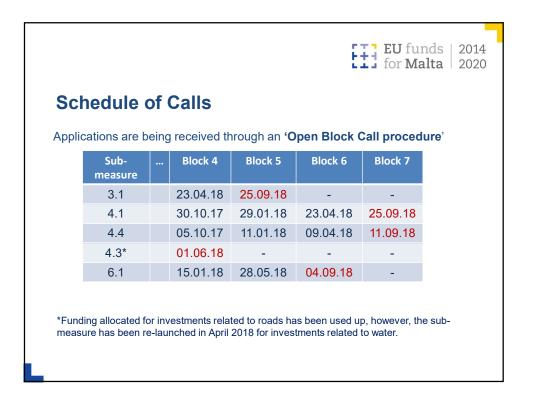




Sumn 30/04/18		of Application	EU fund for Male	ta 2020
	Sub-measure	EAFRD (€)	Public (€)	
	3.1	0	0	
	4.1	6,785,188	9,046,917	
	4.3	13,999,919	18,666,558	
	4.4	10,939,544	14,586,059	
	6.1	1,417,500	1,890,000	
	10.1	3,599,749	4,799,666	
L				

Sumn 30/04/18	nary – Applic	ations Rece	EE EU fund for Mal	
30/04/10	Sub-measure	EAFRD (€)	Public (€)	
	11.1	3,090	4,121	
	11.2	249	333	
	13.1	12,000,000	16,000,000	
	19	4,523,227	6,030,969	
	Total*	53,268,466	71,024,623	
	*This Total does not inc	lude Technical Assistan	ce requests	

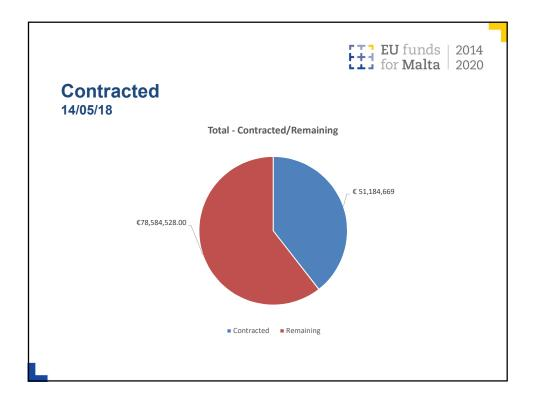
Application	ons Recei opments	ved	the select of th	J funds   201 r <b>Malta</b>   202
	29.0	9.17	30.0	4.18
Sub- measure	No. of Applications	Public (€)	No. of Applications	Public (€)
4.1	75	6,344,799	109	9,046,917
4.3	30	18,666,558	30	18,666,558
4.4	59	2,594,739	121	14,586,059
6.1	14	980,000	21	1,890,000
Total	178	28,586,096	281	44,189,534



18

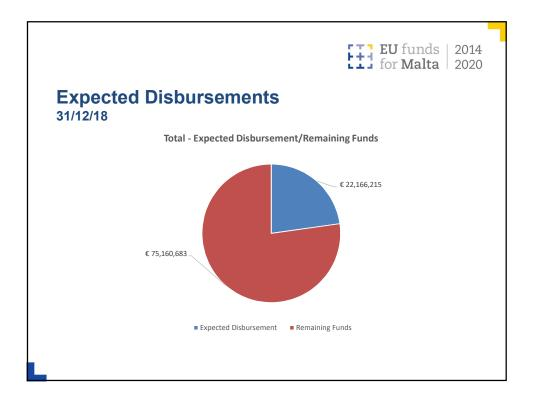
Measure		Provisional Date
Measure 1	Knowledge Transfer and Information Actions	Q2 2018
Measure 2	Advisory services, farm Management and Farm relief services	Q2 2018
Measure 4.2	Support for investments in processing/marketing and/or development of agricultural products	Q2 – Q3 2018
Measure 6.4	Support for investments in creation and development of non-agricultural activities	Q3 2018
Measure 8	Investments in forest area development and improvement of the viability of forests	Q4 2018
Measure 16	Co-operation	Q2 – Q3 2018

Contr	Contracted					
14/05/18	Sub-measure	EAFRD (€)	Public (€)			
	4.3	13,576,231	18,101,641			
	4.4	666,105	888,140			
	10.1 (+AEMs)	3,599,749	4,799,666			
	11.1	3,090	4,121			
	11.2	249	333			
	13.3 (+LFA)	12,000,000	16,000,000			
	19	4,650,000	6,200,000			
	20	3,893,076	5,190,768			
	Total	38,388,500	51,184,669			

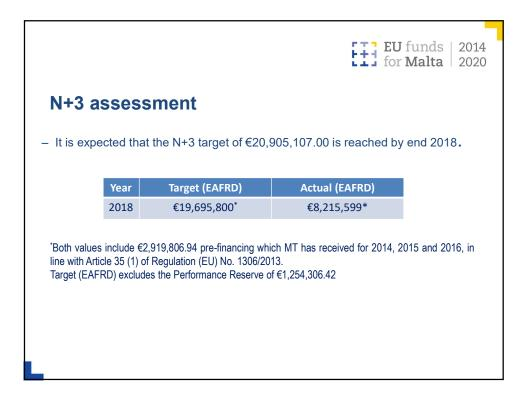




Disbu 30/04/18			EU fun for Mal	
	Sub-measure	EAFRD (€)	Public (€)	
	10.1	1,188,580	1,584,773	
	13	3,461,167	4,614,890	
	19	205,031	273,375	
	20	441,014	588,019	
	Total	5,295,792	7,061,057	







rformance Framework				
PA	Indicator	RDP 2018 Milestone		
2	Public expenditure	5,171,396		
2	Number of holdings supported	38		
3	Public expenditure	3,176,183		
3	Number of holdings supported (M3)	240		
3	Number of holdings supported (M17)	200		
4	Public expenditure	10,491,109		
5	Public expenditure	5,050,388		
5	Agricultural and forest land (Ha)	128.38		
5	Number of investment operations	62		
6	Total Public Expenditure	2,655,952		
6	Population covered by LAG	268,733		

ma	ance Framework	EU funds for Malta
PA	Indicator	RDP 2018 Milestone
2	Public expenditure	5,171,396
2	Number of holdings supported	38
3	Public expenditure	3,176,183
3	Number of holdings supported (M3)	240
3	Number of holdings supported (M17)	200
4	Public expenditure	10,491,109
4	(ALT) Area (ha) under specific constraints (4A) + improving water management (ha) (focus area 4B) + improving soil management and/preventing soil erosion (ha) (focus area 4C)	4,656.05
4	(ALT) Nr of operations supported by M04 and M08 under P4	139.00
5	Public expenditure	5,050,388
5	Agricultural and forest land (Ha)	128.38
5	Number of investment operations	62
6	Total Public Expenditure	2,655,952
6	Population covered by LAG	268,733
6	(ALT) Nr of beneficiaries (holdings) receiving start up aid/support for investment in non-agric activities in rural areas (focus area 6A	12.80











